

# Login & Landing Page Clinical Ink Web Portal

Quick Reference Guide



Direct Data Capture eSource | eCOA | ePRO



#### Login:

- 1. Navigate to: <u>https://portal.clinicalink.com</u> using Google Chrome or Mozilla Foxfire web browsers.
- 2. Enter User Name and Password.
- 3. Click Sign In.



#### **Landing Page Features**

When you first log into the web portal, you are brought to the landing page. From here, you can:

- 4. View your assigned studies.
- 5. View quick study metrics.
- 6. View Profile settings and log out.
- 7. Support Tab
  - Contact the Support Team
  - View How To tutorial videos
  - View feature guides
  - Review information Release Notes

Clinical Ink / Studies				Demo Monitor
tudies				6
Live UAT				
CNS Demo - v25	AEs	Open Queries	Subjects	Sites
CNS Demo	14	18	109	2
eCOA Demo - v4	AEs	Open Queries	Subjects	Sites
eCOA Demo	0	0	0	1
Full Study Demonstration - v72	AEs	Open Queries	Subjects	Sites
Full Study Demonstration	102	53	281	10
Full Study Demonstration with Supply - v20	AEs	Open Queries	Subjects	Sites
Full Study Demonstration with Supply	0	50	0	0
Guided Practice Study - v41	AEs	Open Queries	Subjects	Sites
Study designed to train site users on the operation of the SureSource client	11	0	35	3

© 2019 Clinical Ink. All rights reserved. (5.18.1.3078)

Support ^

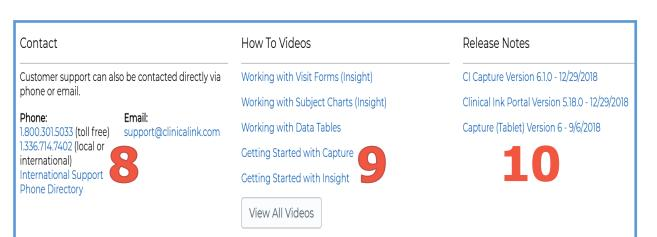


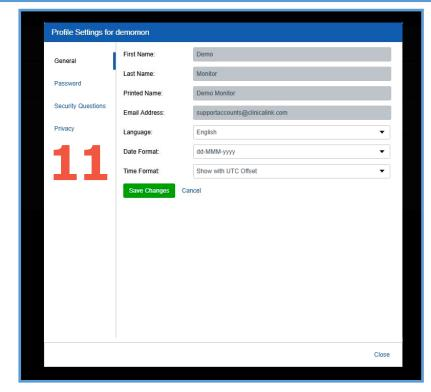
## Features of the Landing Page (cont.) Support Tab

- 8. Support Contact information
- 9. How to video links
- **10.Release notes**

#### **Profile Settings**

- **11.** In the profile settings window:
  - Choose language date format.
  - Change Password.
  - Set security questions .





# **Questions?**

If you have any further inquiries, do not hesitate to contact our Clinical Ink Support Team.

Online https://clinicalink.com/support/


Email <u>support@clinicalink.com</u>

### Phone

1-800-301-5033 - US Toll Free Number 1-336-714-7402 - Local or International Number

# Web Portal Support Videos and Guides https://portal.clinicalink.com/portal/ howToVideos.html

Please note: You must login to the portal before the link is active.



Version 2.3\_13FEB2021